Better Connection, Wider life

Szanati László Senior IT Product Manager





Huawei Update

1



2013 Business Performance





Huawei Group

\$35.4B
REVENUE 2012



\$39.6BREVENUE 2013, 11.3% YOY GROWTH





\$9.0BREVENUE 2013, 20% YOY GROWTH


Consumer Business





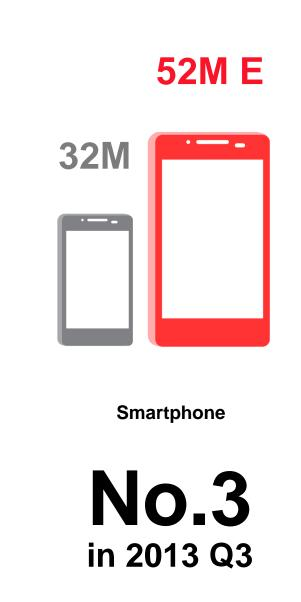
Full Range of Products






Home device

No.1
in access device





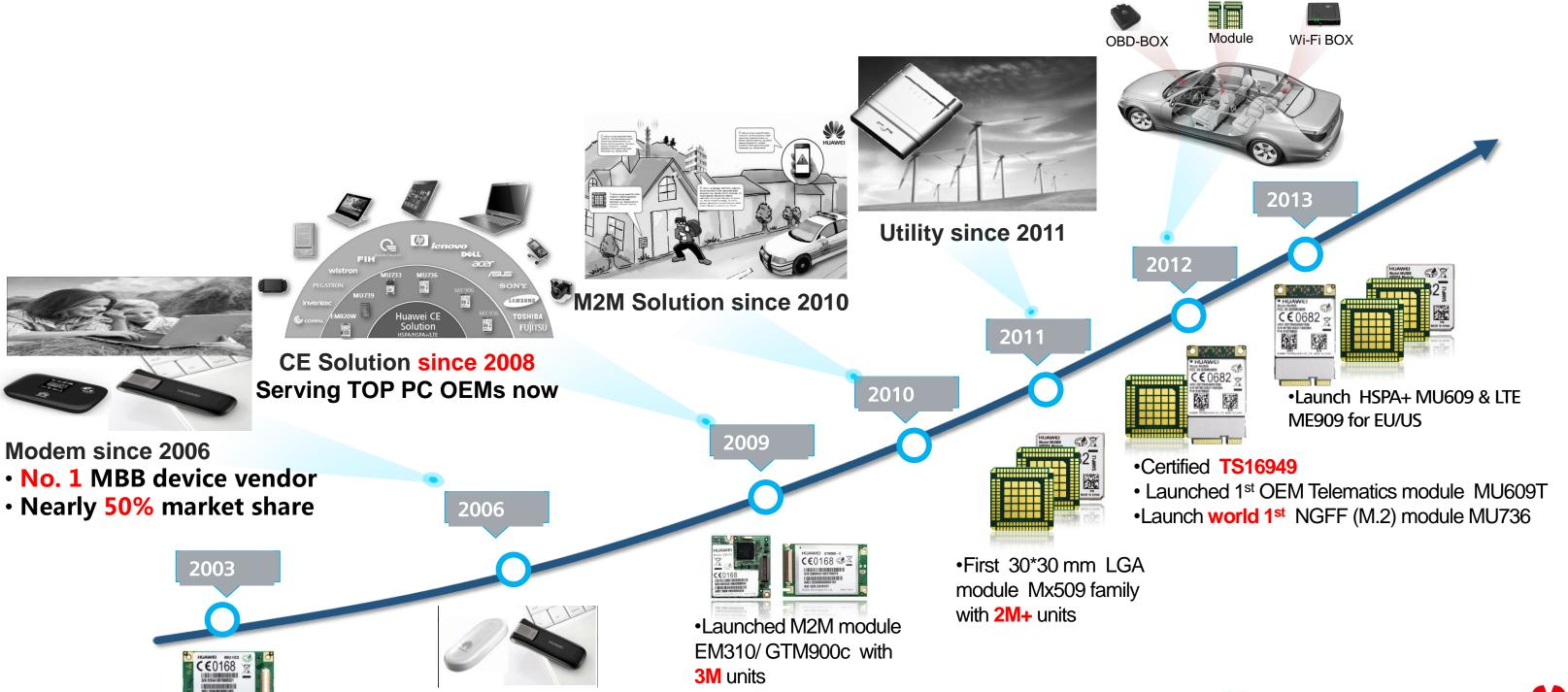






Huawei MBB Business Overview







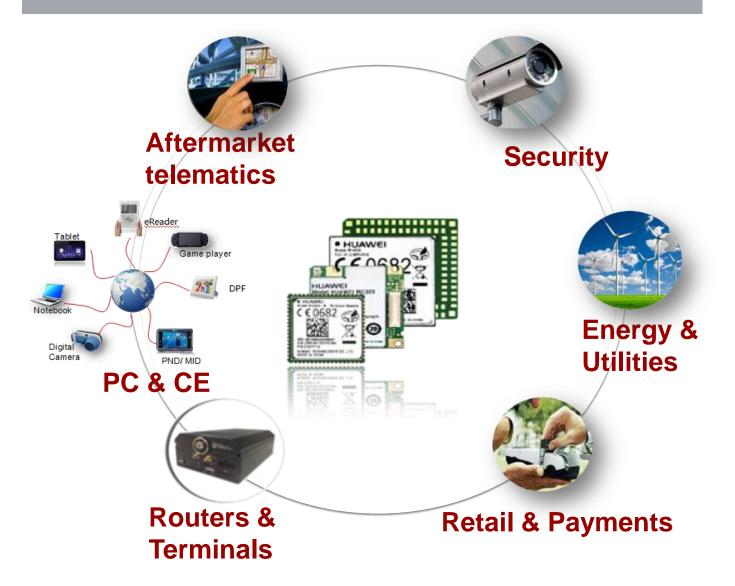


•1st M2M module for Huawei industrial gateway & other business group

Huawei M2M Strategy

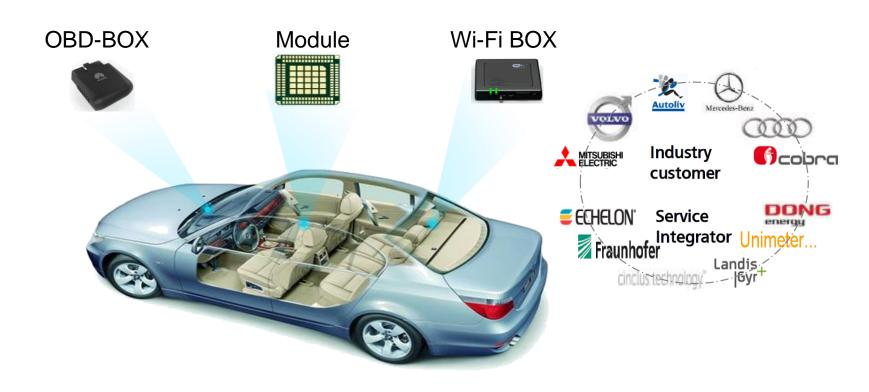


M2M Solutions



We focus on selected key M2M markets

OEM Telematics



A tough market, we cooperate with leading auto manufacturer/ integrators





Usage Based Insurance

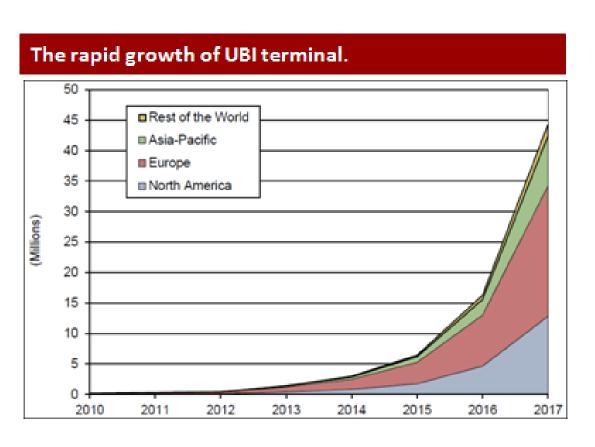
2



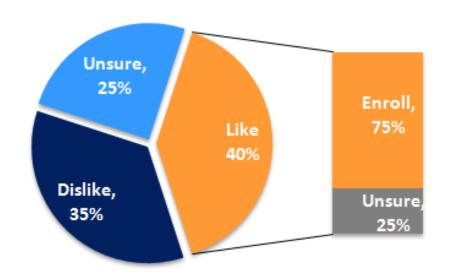
What is UBI (Usage Based Insurance)?



Usage based insurance is a type of automobile insurance, the costs of motor insurance are dependent upon type of vehicle used, measured against time, distance, behavior and place.



More than 30% of the customers will become UBI users.



Source:Progressive

UBI Service include:

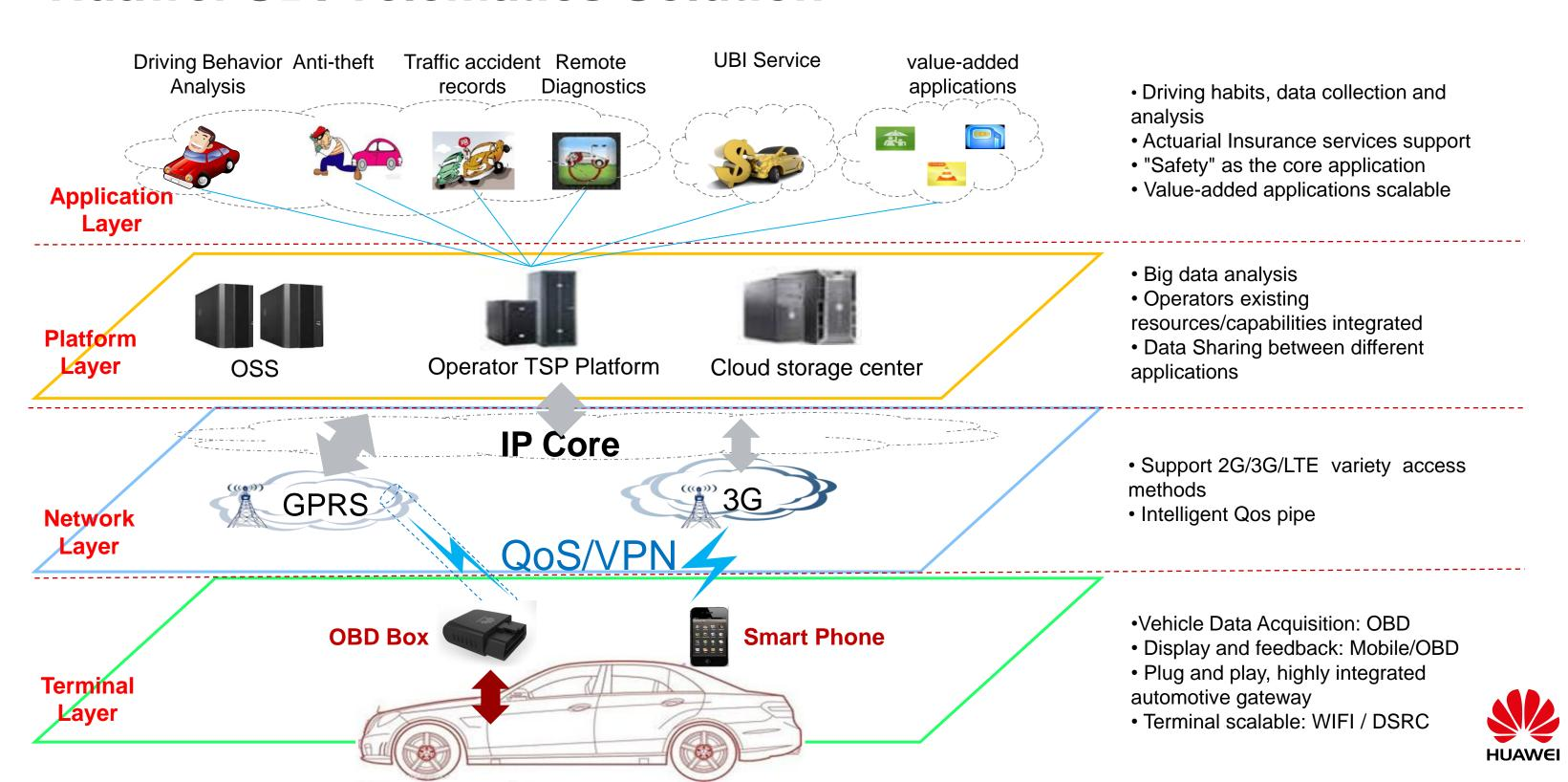
PAYD=Pay As Your Drive PHYD=Pay How Your Drive PWYD=Pay Where & When Your Drive





Huawei UBI Telematics Solution











High lights

- Plug & Play
- Easy to install
- > Smart size
- > Match 99% of cars built since 1996

Features

UMTS 850 /900/1900/2100			
GSM/GPRS/EDGE 850/900/1800/1900 MHz			
1MB FLASH			
Vehicle battery(DC 12 V)			
GNSS: GPS			
OBDII (J1962) /EOBD			
Bluetooth 4.0 Optional			
LED*3			
Internal (UMTS & GPS, BT Optional)			
65×44×24mm			
-20 °C to +70 °C (Operating)			
-40 °C to +85 °C (Storage)			
ISO 15765-4 (CAN), ISO 14230-4, ISO 9141-2, SAE J1850 VPW, SAE J1850 PWM			



Huawei UBI Platform — Driving Information Overview



Evaluation driver's driving behavior and Calculating premium discount

Premium Discount

Compare basic insurance premiums and discounts information between the current insurance period and the previous insurance period.

Driving Overview

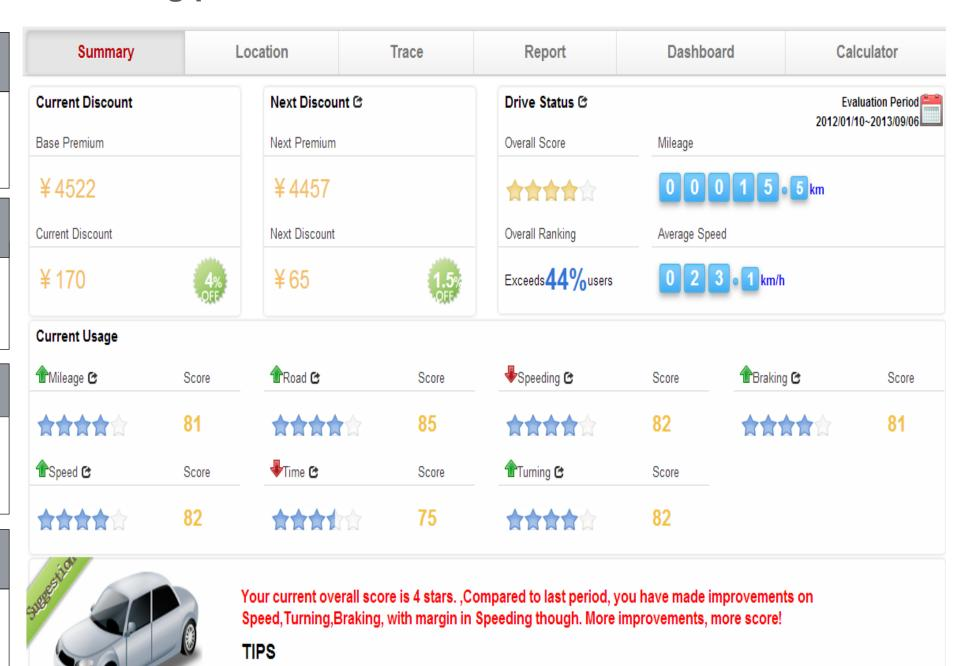
The overview information of the drivers, include Composite score, ranking, driving mileage and average speed

Driving Score

Composite score / ranking, mileage / road / time / brake / acceleration / cornering / speed score

Driving Advice

Current period problems and suggestions for improvement.



Concern the live traffic, and avoid driving at peak time. Do not drive with fatigue.



Huawei UBI Platform — Driving Track



Backtracking/audit user key events, risk behaviors and driving track

Mileage Query

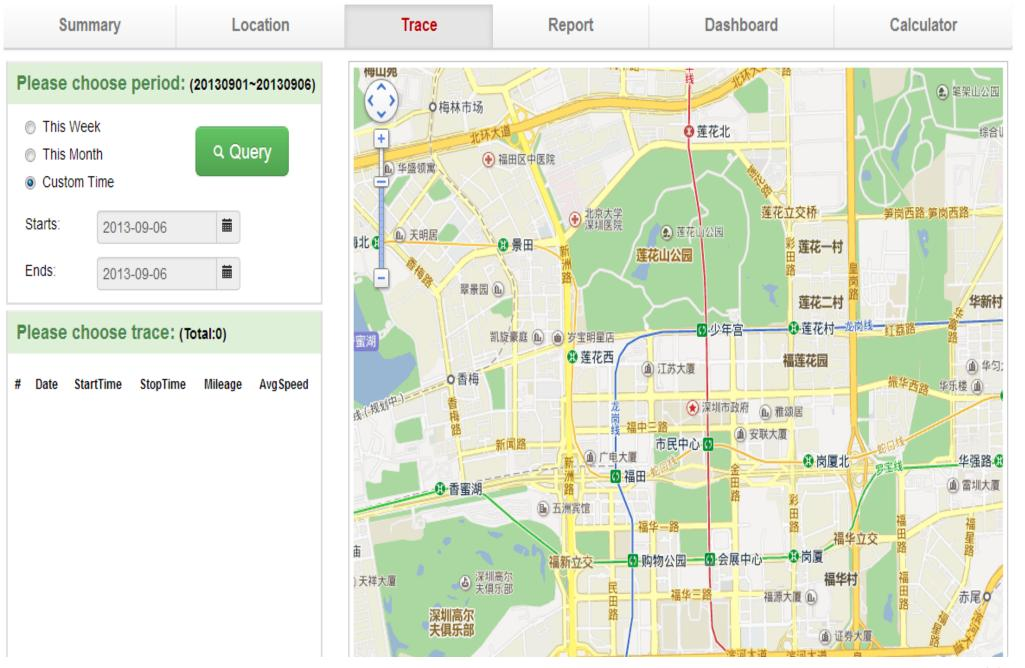
Query by time dimension within the time range for all Mileage details.

Track Query

GIS maps present tracks on GIS maps, and show on the track all key events, alarms and dangerous behaviors.

OBD Data Curve

Display speed, water temperature, acceleration and engine speed etc, and presented in the timeline trends of these indicators in the timeline.





Huawei UBI Platform — Dangerous Behavior Report



Automatically identify drivers dangerous behavior and formulate site report

Main functions

- Determine the risk of driving behavior occurred during driving.
- Formed a detailed report for each dangerous driving behavior.
- Statistics the dangerous driving behavior in some period .
- Improve drivers safe driving habits.





Huawei UBI Platform — Statistical Reports



Monthly/daily driving data statistics and driving behavioral evaluation

Monthly Statistical Report

- Monthly composite score
- Monthly statistics driving behavior
- Monthly mileage statistics
- Monthly traffic analysis: different risk sections of mileage
- Monthly driving time analysis: travel time for different time periods
- Monthly speed analysis: faster than 120km / h
 with mileage

Daily Statistics Report

- Daily mileage Analysis
- Daily driving time analysis
- Daily driving traffic analysis





Huawei UBI Platform — Self Premium Calculation



Pulling drivers consciously, targeted to improve driving behavior

Main functions

- Show the insurance premiums of the previous period.
- Estimate the insurance premiums of the next period.
- Meet the requirements of the corresponding driving class.

Summary	Location	Trace	Report	Dashboard	Calculator
Current Sav	ing _¥ 17	0	+ - × =	Estimated Savin	g ¥70
Score for Last Period	Saved			Score for next Period	Will Save
85000km	¥ 20	Mi	ileage	20000km 🔻	¥ 10
	¥ 10	Ві	raking	含含含含	¥ 10
***	¥ 50	Sp	eeding	食食食食	¥ 10
	¥ -20	Tı	urning	会会会会	¥ 10
***	¥ 30	S	peed	会会会会	¥ 10
***	¥ 40	F	Road	食食食 食食	¥ 5
会会会会	¥ 40	Р	eriod	自由自由	¥ 15





Success Case Sharing

3



Audiovox OBD Box: A "Do It Yourself" Solution







Device Provider



Provide with

- DA3100
- Technical support













Provide with

- Data transmission protocol
- TSP server
- After-sale service



Provide with

- 2G/3G network
- Sales channels
- Charges management


Provide with

Final Profit



Audiovox OBD Box: A "Do It Yourself" Solution





Building better connected world!



